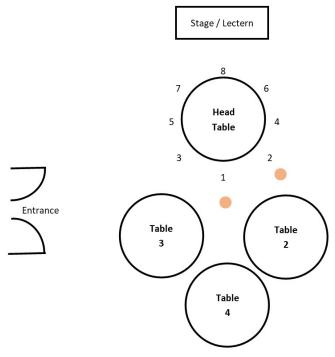
Standard seating plans

1. Round table seating

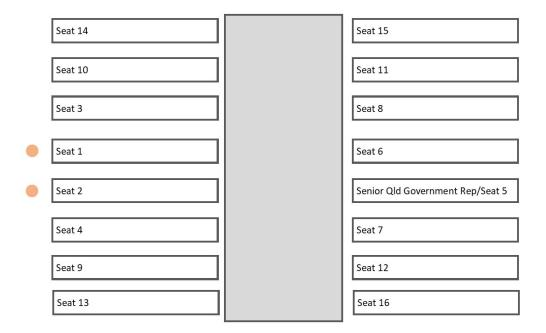


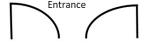
1.	Standard Event Host		Standard Event (with partner's attending)		Event where the host is not the most senior person attending (according to the Queensland Order of Precedence)
2.	Guest of Honour	1.	Host		
3.	Guest 1	2.	Guest of Honour	1.	Senior Guest
4.	Guest 2	3.	Guest of Honour's Partner	2	Host
5.	Guest 3	4.	Host's Partner		Host's Partner
6.	Guest 4	5.	Guest 2	٠.	Senior Guest's Partner
7.	Guest 5	6.	Guest 1		
8.	Guest 8	7.	Guest 1's Partner		Guest 2
	34000	8.	Guest 2's Partner	-	Guest 1
				7.	Guest 1's Partner
	relevant interpreters (if required). Interpreters may also sit beside their clients (Seats 3 and 4)				Guest 2's Partner

- The above shows various seating arrangements for the Head Table.
- The Head Table should be the table closest to the stage/lectern, with the be view of proceedings.
- Seating on subsequent tables should follow the same formula as the Head Table, wherever possible a senior Queensland Government representative should 'host' each table.
- If an advisor is accompanying the host and is to be seated for the luncheon/dinner, they should be seated close to the exit, with a clear line of sight to the host, in this instance, Table 3, position 5.



2. Rectangular seating





- relevant interpreters (if required). Interpreters may also sit beside their clients (Seats 3 and 4)
- The above shows various seating arrangements for a single table.
- If possible, the Host and Guest of Honour should be seated on the side that provides the best view.
- Additional seating may be added, following the same formula
- If an advisor is accompanying the host and is to be seated for the luncheon/dinner, they should be seated close to the exit, with a clear line of sight to the host, in this instance, Seat 16

